Annual Shareholders Meeting

30 October 2008

Wayne Boyd, Chairman



Agenda

Chairman's introduction

Managing Director's review and trading update

Resolutions

General Highlights

- Successful execution of Australian strategy has created a platform for further growth
- Core express package business ahead of last year in a challenging operating environment
- Information management business delivered outstanding performance
- FRE has delivered another record result

Financial Highlights

	Jun-08	Jun-07	Increase
	\$000	\$000	<u>%</u>
Operating revenue	323,910	283,447	14%
EBITDA	68,463	62,929	9%
EBITA	60,478	56,531	7%
NPAT	32,250	30,832	5%
Net operating cash flows (before interest and tax)	67,482	62,295	8%
Earnings per share (cents)	25.1	24.0	5%

(NB. All results above exclude goodwill amortisation per NZ IFRS)

Dividends

	Jun-04	Jun-05	Jun-06	Jun-07	Jun-08
Dividends declared	\$15.8m	\$20.2m	\$22.1m	\$23.1m	\$24.1m
Cents per share	12.75	16.00	17.25	18.00	18.75

- Annual payout increased by 4% compared to 2007
- Fully imputed at 33% tax rate
- Final dividend was paid 30 September 2008

Dean Bracewell, Managing Director

Review and Trading Update



Managing Director's Presentation

Industry overview and business description

Business strategy

> Trading update

Outlook



Express Package & Business Mail Industry Overview and Business Description





Express Package Industry Overview

- Delivery of items up to 25kgs
- Services embedded in supply chains of businesses
- Consolidated industry structure
- Growth underpinned by demand for Just-in-Time supply

Express Package & Business Mail

Network courier

Point-to-point

Business mail

Support





























Information Management Industry Overview









Information Management Industry Overview

- Accelerating growth opportunity driven by:
 - Demand for expert management of business data
 - Risk management
 - Compliance requirements
 - Lower cost outsourcing
- Recurring revenue streams
- Consolidated industry structure

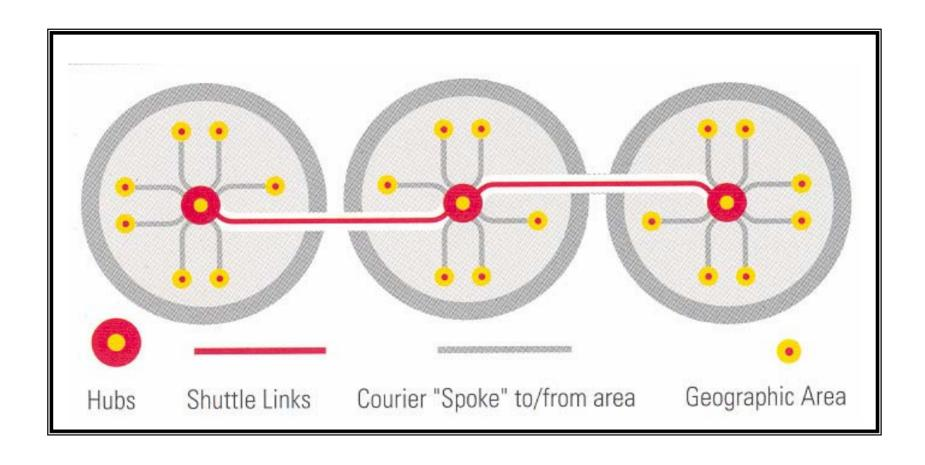
Information Management

	New Zealand	NSW	VIC	QLD	ACT	SA
Document Storage	ARCHIVE SECURITY		ARCHIVE SECURITY	ARCHIVE SECURITY	ARCHIVE SECURITY	
Data Storage	DataSECURITY	DATA OBANK	DATA OBANK	DATA DEANK	DATA DEANK	DATA DEANK
Document Destruction	DOCUMENT Destruction		SHRED-	SHRED-		

Destruction



Business Strategy





Business strategy

- Develop organic growth opportunities
- Positioning, People, Performance, Profit
- Explore complementary acquisition and alliance opportunities

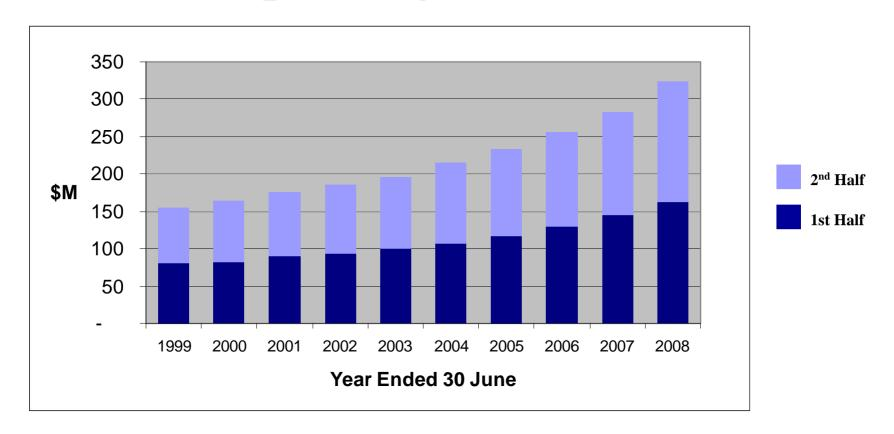


Trading Update





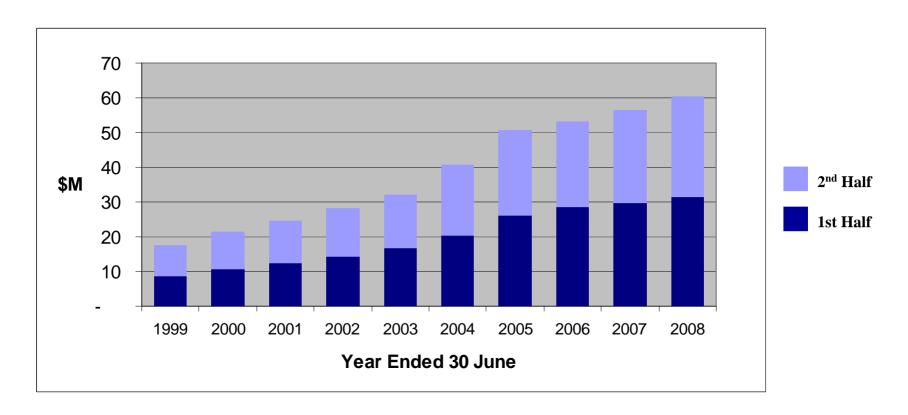
Operating Revenue



- 14% revenue growth compared to 2007
- 5-year compound average annual revenue growth of 11%



EBITA



- 7% EBITA growth compared to 2007
- 5-year compound average annual EBITA growth of 14%



Current Financial Performance

Otrandad 20 Cantambar

	<u>utr ended 30</u>			
	2008 2007		increase	
	\$000	\$000	0/0	
Revenue	92,001	77,309	19%	
EBITDA	17,439	16,217	8%	
EBITA	15,204	14,489	5%	
NPAT	7,927	7,687	3%	

NB:- Results above are drawn from unaudited management accounts and exclude goodwill amortisation per NZ IFRS.

Outlook

Outlook

- Subject to the NZ economy, the Express Package & Business Mail division is expected to deliver sound performance in line with recent trends
- The Information Management division is expected to improve year-on-year performance
- Acquisitions and alliances will continue to be developed
- Freightways well positioned to accommodate growth



Summary

- ✓ Strong successful business
- ✓ Positioned to deliver continuing earnings growth
- ✓ Delivering an attractive dividend yield

Questions



Resolutions

> Re-election of Directors

➤ Authority to fix Auditors' remuneration

Annual Shareholders Meeting

30 October 2008